

JCurve Solutions Investor Presentation

October 2017

ASX: JCS

www.jcurvesolutions.com



Important Information

The information contained in this Presentation ("Presentation") has been prepared by [Curve Solutions Limited ("the Company") and is being delivered for informational purposes only.

The Company has prepared the Presentation Materials based on information available to it at the time of preparation. No attempt has been made to independently verify the information contained in this Presentation. The Presentation does not purport to contain all information that a prospective investor may require. While the information contained herein has been prepared in good faith, neither the Company nor its shareholders, directors, officers, agents, employees, or advisors give, has given or has the authority to give, any representations or warranties (express or implied) as to, or in relation to, the accuracy, reliability or completeness of the information in this Presentation, or any revision thereof, or of any other written or oral information made or to be made available to any interested party or its advisors (all such information being referred to as "information") and liability therefore is expressively disclaimed. Accordingly, neither the Company nor any of its shareholders, directors, officers, agents, employees or advisors take any responsibility for, or will accept any liability whether direct or indirect, express or implied, contractual, tortuous, statutory or otherwise, in respect of the accuracy or completeness of the information or for any of the opinions contained herein or for any errors, omissions or misstatements or for any loss howsoever arising from the use of this Presentation. In furnishing this Presentation, the Company does not undertake or agree to any obligation to provide the recipient with access to any additional information or to update this Presentation or to correct any inaccuracies in, or omissions from, this Presentation which may become apparent.

This Presentation should not be considered as the giving of investment advice or recommendations by the Company or any of its shareholders, directors, officers, agents, employees or advisors. Each party to whom this Presentation is made available must make its own independent assessment of the Company after making such investigations and taking such advice as may be deemed necessary. In particular, any estimates or projections or opinions contained herein necessarily involve significant elements of subjective judgement, analysis and assumption and each recipient should satisfy itself in relation to such matters.

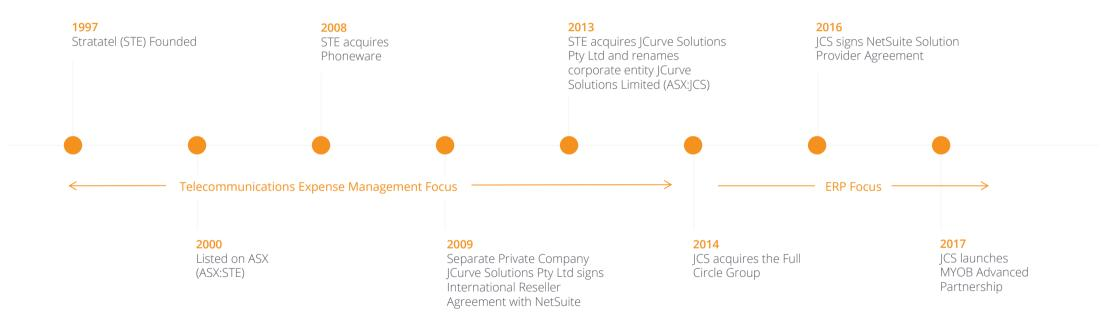
This Presentation may contain "forward looking statements". Where the Company expresses or implies an extension or belief as to future events or results such expectation or belief is expressed in good faith and believed to have reasonable basis. However, "forward looking statements" are subject to risks, uncertainties and other factors, which could cause actual results to differ materially from future results expressed, projected or implied by such "forward looking statements". The Company does not undertake any obligation to release publicly any revisions to any "forward looking statement" to reflect events or circumstances after the date of this Presentation or to reflect the occurrence of unanticipated events, except as may be required under applicable laws.

All forward looking statements contained in this Presentation is qualified by the foregoing cautionary statements. Recipients are cautioned that forward looking statements are not guarantees of future performance and accordingly recipients are cautioned not to put undue reliance on forward looking statements due to the inherent uncertainty therein.



Corporate Overview

Our Company History





Our Company

Purpose and Vision



Enables our **customers** to make lasting, substantial **improvements** to their **performance** and to grow into great businesses.


Aspires to be the most trusted solutions partner for growing businesses throughout the Asia Pacific region.

Is a specialist solution provider. Our whole business is based around providing an exceptional customer experience by delivering the best possible solution to our clients through market leading software applications and excellence in service delivery.



Our Focus

The Products We Currently Sell









Enterprise Resource Planning (ERP)



- ERP Solutions is our growth driver with 36% revenue growth in FY2017
- Single unified cloud ERP software solutions
- Our software vendors are industry leading
- ERP Software helps businesses grow
- Negates the need for expensive servers, IT equipment and trained IT staff
- Access to real time financial results any time
- We are partnering with a growing list of third party integrations
- NetSuite is the #1 in cloud ERP and has over 40,000 customers globally which run on NetSuite



Our ERP Product Vendors

We Work with Industry Leading Software Vendors





JCurve Solutions (JCS) is one of the largest Australian and New Zealand solution providers of NetSuite.

A proven approach to success – JCS has completed over 600 successful implementations of NetSuite's cloud ERP software, and has built one of the largest teams of NetSuite experts in Australia and New Zealand.

JCurve Solutions works closely with clients to maximise their investment in NetSuite.

A rapid implementation methodology has been developed to minimise business disruption and help realise the benefits of NetSuite cloud ERP guickly.



JCurve Solutions became a MYOB Advanced partner in FY2017 and the investments made to date are slowly translating into results for JCS.

MYOB Advanced is a cloud native ERP and Payroll solution built for the Australian and New Zealand mid-market. MYOB Advanced has the power, flexibility and scalability to grow with your business.

By Partnering with MYOB, JCS can provide customers with a choice of their preferred cloud ERP platform to best suit their specific business requirements.



Our ERP Business Model

We Provide ERP Solutions for Small to Medium Businesses

Seamless Transition from JCurveERP to NetSuite

JCurveERP Edition for Small Businesses

- Powered by Oracle + NetSuite, this edition is designed for smaller businesses with up to 20 users.
- JCurve Solutions holds the exclusive reseller rights for this edition in Australia and New Zealand.
- Ability for customers to seamlessly upgrade to NetSuite ERP without the need for costly re-implementations as they grow.

NetSuite is for Medium Sized Businesses


- As a 5 Star Oracle + NetSuite Solution Provider, JCurve Solutions provides NetSuite cloud solutions for businesses of any size with a focus on medium sized entities.
- We have upgraded 26 JCurveERP customers to the NetSuite Limited edition or mid market edition when they outgrew JCurveERP or required additional functionality while we have made a number of direct higher value mid market edition sales.


MYOB is for Small to Medium Sized Businesses

- JCurve Solutions became an MYOB Advanced Partner in February 2017 and has been training and expanding the team with a view to exponentially increasing the number sales generated to date.
- MYOB Advanced has been one of the fastest growing cloud ERP platform's for the ANZ mid market.



Our ERP Customers & Partners







ERP Marketing

Award Winning and Growing Market Profile

Awards



- Business Excellence
- · Finalist: Young Exec & Employer of Choice











y Your in there 4 piction Share Go

Treet in State 0 if the 0 State 64







Source: SkyNews – 5 August 2016 - Using performance based

Software solutions Help for small-business growing pains

Source: AFR Article, 9 August 2017

Media




Expense Management Solutions




- Our Expense management focus has been on simplifying telecom management through TEMS
- TEMS has been a successful suite of solutions for a number of years for JCS
- Expense management solutions delivered using our own portfolio of solutions
- Responding to bill shock caused by excess data and/or voice charges
- Automates the administration of telecoms expenditure and improves visibility of usage
- Optus TEM is a white labelled edition of JTel
- Market opportunity to deliver more general expense management solutions
- R&D investment in Expense Management Solutions forecast at \$1m in FY2018



Our TEMS Customers & Partners





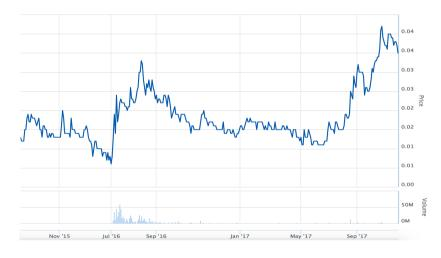


Strategic Direction

Purpose and Vision

Since FY2016, JCurve Solutions has embarked on a sustained period of ambitious business growth aiming to increase revenues, diversifying market offerings, expanding geographical territories and investing in our people to increase the value provided to customers and achieve an order of magnitude lift in long term shareholder value.





Source:

 $\label{lem:http://www.asx.com.au/prices/charting/?code=JCS&compareCode=&chartType=&priceMoving Average1=&priceMovingAverage2=&volumeIndicator=&volumeMovingAverage=&timeframe=&priceMovingAverage=&timeframe=&priceMovingAverage=&timeframe=&priceMovingAverage=&timeframe=&priceMovingAverage=&timeframe=&priceMovingAverage=&timeframe=&priceMovingAverage=&timeframe=&priceMovingAverage=&timeframe=&priceMovingAverage=&timeframe=&priceMovingAverage=&timeframe=&priceMovingAverage=&timeframe=&priceMovingAverage=&timeframe=&priceMovingAverage=&timeframe=&priceMovingAverage=&timeframe=&priceMovingAverage=&timeframe=&priceMovingAverage=&timeframe=&priceMovingAverage=&timeframe=&priceMovingAverage=&timeframe=&$



Strategic Business Priorities

JCS Strategy

#1: Maximizing Value from the TEMS Business

\$3.1m in TEMS revenue generated in FY2017 (28% decline)

\$1.8m profit generated by the TEMS business before the inclusion of any R&D expenditure

Success in locking in a portion of our TEMS customers to multi year contracts





#2: Investing to Grow the ERP business including NetSuite, JCurve ERP and MYOB Advanced

\$7.3m in ERP revenue generated in FY2017 (36% increase)

Upgraded 26 JCurveERP customers to NetSuite editions

Signed Solution Provider Agreement and became an MYOB Advanced Partner

Significant investment in the sales, marketing and service delivery capability





#3: Diversification by Leveraging our Core Strengths and Capabilities

New partnership agreements signed to expand cloud ERP offering

Investigated multiple acquisition targets both locally and in Asia

Incorporated Singapore subsidiary

MYOB Advanced partnership

\$0.7m investment in R&D for TEMS and expense management





Our Competitive Advantage

The JCS Advantage

Leading Products

- NetSuite including the ICurveERP edition
- MYOB Advanced
- World class technology platforms
- A growing number of integrated third party partnerships
- A range of Telecommunication Expense Management solutions

Great Service and Culture

- High performance culture
- On-going knowledgeable engagement
- Value add services including system optimisation and consulting
- Improving customer satisfaction results

World Class Partners

- NetSuite Inc. is the provider of the world's #1 cloud ERP solution with more than 40k customers
- MYOB Advanced is one of the fastest growing cloud ERP platform's for the ANZ mid market
- Leading technology platforms



Our Team

Board of Directors



Bruce Hatchman

Non-Executive Chairman

Appointed November 2014

Experienced and successful

finance professional



David Franks

Non-Executive Director & Secretary

Appointed September 2014

Experienced and successful

finance professional



Mark Jobling

Non-Executive Director

Appointed April 2015

Substantial shareholder with a legal and investment background



Our Team Continued

The Executive Management Team



Stephen Canning
Chief Executive Officer
Appointed EMT January 2015
Proven experience in
strategic, business, and
operational planning



James Aulsebrook
Chief Financial Officer
Appointed EMT April 2016
Chartered accountant,
experienced Statutory
Accounting and Tax Manager



Katrina Doring
Chief Operating Officer
Appointed EMT July 2016
IT professional with
experience locally and
internationally



Kate Massey
Chief Marketing Officer
Started at JCS September 2009 and appointed EMT July 2016
IT B2B marketer for over a decade



Sales Director
Appointed EMT October 2017
Sales leadership positions in the Australian IT Industry for over 30 years



Peter Choo

Product Strategy Director

Started at JCS October 2015 and
appointed EMT October 2017

Responsible for the delivery
of new products to
assist with diversification



Our FY2017 Highlights

#

Strong Financial Performance

- 7% growth in revenue
- \$0.6m EBITDA
- \$1.1m cash flow positive
- \$3.5m cash balance and debt free

.._

Achieved NetSuite 5 Star Status for 2017



#2

Early Adoption of AASB 15

JCS was one of the first ASX listed entities to adopt the new revenue accounting standard



#3

Enhanced Capabilities

Recruitment and training to expand the capabilities of the ERP Sales, Marketing and Professional Service Teams

#4

Signed New NetSuite Solution Provider Agreement



#6

Geographical Diversification

Establishment of a Singapore subsidiary



Progressing geographical diversification

#7

Product Expansion: Became a MYOB Advanced Partner



#8

We were Award Winning!









Financial Result 2017

Solid financial performance from organic recurring revenue growth from the ERP division and reduced TEMS customer churn

P&L Extract	2017 (\$m)	2016 (\$m)
Revenue	10.4	9.7
Operating Expenses	(9.7)	(9.6)
Impairment and Depreciation Expense	(0.1)	(3.0)
EBITDA	0.6	(2.9)
Add back Impairment Expense	-	3.0
Normalised EBITDA	0.6	0.1
Add back Research and Development Expense	0.7	0.2
Normalised EBITDA Excluding R&D	1.3	0.3

Summary

- 7% increase in consolidated revenue achieved through organic growth
- 36% increase in the revenue recognised from the ERP division through larger and longer term new business sales and emphasis on customer retention
- 28% decline in revenue recognised from the TEMS product division
- 365% increase in normalised EBITDA in FY2017



June 2017 Financial Position

Improving financial stability achieved through process improvements and improving financial performance

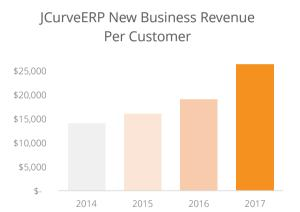
Balance Sheet Extract	June 2017 (\$m)	June 2016 (\$m)
Cash at Bank	3.5	2.4
Deferred Expenditure	0.3	0.4
Total Assets	8.9	7.0
Unearned Income	2.2	1.4
Total Liabilities	4.9	3.5
Net Assets	4.0	3.5
Net Tangible Assets	1.7	1.2

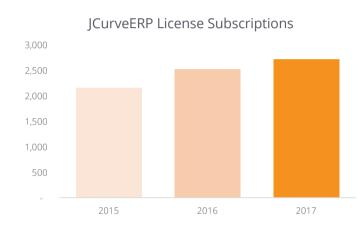
Summary

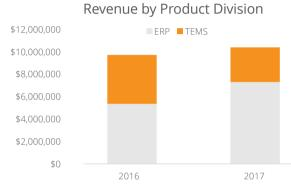
- \$3.5m of cash held as at 30 June 2017
- Debt free
- \$1.1m cash flow positive for FY2017
- Increasing net asset basis
- Increasing net tangible asset balances
- Strong growth in the ERP division deferred revenue balance (\$1.4m to \$2.2m) which will be recognised as projects "Go Live" over the next 3-6 months




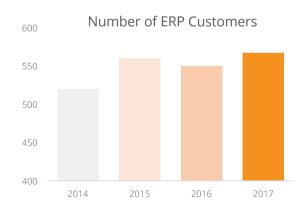
Financials – Detailed Analysis

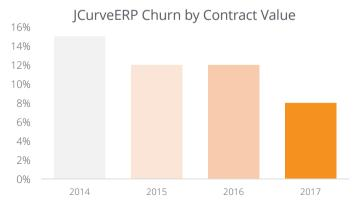


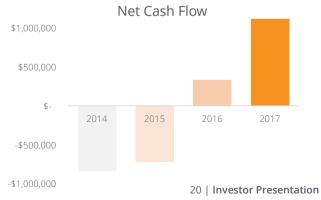








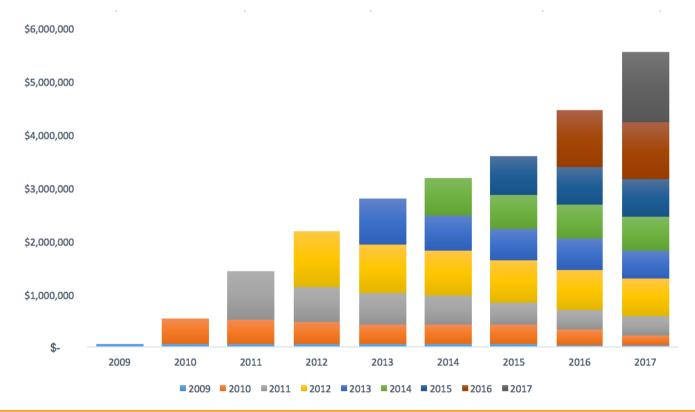






Financials – Detailed Analysis Continued

Growth in recurring revenue FY2013 to FY2017 ERP recurring revenue CAGR of +14%





FY2018 Market Guidance

Forecasting a sustained increase in the annuity revenue streams from solutions sold by the ERP Division combined with reduced customer churn from the TEMS division following increased levels of research and development

Measure	FY2017 Actual	FY2018 Guidance	% Increase from FY2017 Actual
Sales Income	\$11.1 M	Range: \$13.5 M to \$15 M	22 – 35 %
Revenue	\$10.4 M	Range: \$12.5 M to \$14 M	20 – 35 %
EBITDA (*)	\$0.6 M	Range: \$1.0 M to \$1.2 M	67 – 100 %
NPBT (*)	\$0.6 M	Range: \$0.9 M to \$1.1 M	50 – 83 %

^(*) R&D is expensed as incurred under the Company's accounting policies. The above FY2018 guidance includes \$1m of expensed R&D (\$0.7m in FY2017).

The Growing ERP division's revenue profile is heavily weighted towards the second half of the year particularly Q4.



Capital Structure & Shareholders

Mr. Mark Jobling

Mr. Philip Ewart

Key Statistics (ASX: JCS)	As at 26/10/2017 (ii)
Share Price	\$0.037
Shares on Issue (i)	329,856,900
Market Capitalisation	\$12.2m
Cash (30 June 2017)	\$3.5m
Debt (30 June 2017)	Nil
Enterprise Value	\$8.7m
52 week high / low share price	\$0.046 / \$0.010

26/10/2017		
Directors and Executive Interests	68,834,427	20.87 %
Other Top 20 Holders	148,457,187	45.01 %
Remaining Holders	112,565,286	34.12 %
Substantial Shareholders as at 26/10/2017	Units	% of Units
Gramell Investments Pty Limited	83,124,215	25.35 %

51,204,301

17,519,930

15.60 %

5.28 %

⁽i) Excludes 11.5m performance rights and 17.9m options

⁽ii) Unless otherwise stated



Our Investor Proposition – Why Invest in JCS

Value and growth opportunity on current multiples (FY2017 Actuals and \$12.2m market cap):

1.1x revenue, 1.5x on consolidated recurring revenue base, 20x Normalised EBITDA

Strong Financial Foundations

- \$3.5m cash at bank as at 30 June 2017
- Debt free
- Recurring revenue base of \$5.6m as at 30 June 2017 and growing
- Cash flow positive business

Growth

- Continued organic revenue and profit growth
- Market trend towards cloud adoption
- Primarily competing in the large SME sector
- Industry leading products
- Product diversification
- M&A opportunities continue to be evaluated

Strong Operational Fundamentals

- Growing customer base
- 'All in one' unique product capability
- Strategic relationship with #1 vendor of cloud ERP software
- Expanding list of additional solutions
- We have a proven track record
- Strong performance by management



Contact Information



Stephen Canning
Chief Executive Officer
stephen.canning@jcurve.com.au



James Aulsebrook
Chief Financial Officer
james.aulsebrook@jcurve.com.au

(02) 9467 9200 | www.jcurvesolutions.com